Entanglement entropy from entanglement contour: higher dimensions

Muxin Han^{1,2}, Qiang Wen^{3,4*}

1 Department of Physics, Florida Atlantic University, 777 Glades Road, Boca Raton, FL 33431-0991, USA

2 Institut für Quantengravitation, Universität Erlangen-Nürnberg, Staudtstr. 7/B2, 91058 Erlangen, Germany

3 Shing-Tung Yau Center of Southeast University, Nanjing 210096, China 4 School of Mathematics, Southeast University, Nanjing 211189, China * wenqiang@seu.edu.cn

November 18, 2021

Abstract

We study the *entanglement contour* and *partial entanglement entropy* (PEE) in quantum field theories in 3 and higher dimensions. The entanglement entropy can be evaluated from certain limit of the PEE with a geometric regulator. In the context of the *entanglement contour*, we classify the geometric regulators, study their difference from the UV regulators. Furthermore, for spherical regions in conformal field theories (CFTs) we find the exact relation between the UV and geometric cutoff, which clarifies some subtle points in the previous literature.

We clarify a subtle point of the additive linear combination (ALC) proposal for PEE in higher dimensions. The subset entanglement entropies in the *ALC proposal* should all be evaluated as a limit of the PEE while excluding a fixed class of local-short-distance correlation. Unlike the 2-dimensional configurations, naively plugging the entanglement entropy calculated with a UV cutoff will spoil the validity of the *ALC proposal*. We derive the *entanglement contour* function for spherical regions, annuli and spherical shells in general-dimensional CFTs.

Contents

1	Reg	ulators for entanglement entropy in quantum field theories	2
2	The	entanglement contour and partial entanglement entropy	6
3	Enta	anglement entropy from entanglement contour and the ALC proposal in	
	high	ner dimensions	9
	3.1	PEE as a natural regulator of entanglement entropy	9 9
	3.2	Subtleties in the ALC proposal in higher dimensions	10
	3.3	Derivative version of the ALC proposal	12
4	Enta	anglement contour for spherical regions in CFTs	13
	4.1	Entanglement contour from the Rindler method	13
	4.2	Entanglement contour from the fine structure of the entanglement wedge	16
5	Fnts	anglement entropy and entanglement contour for annuli and spherical shells	18

6	Comparision with the holographic entanglement	22		
	6.1 An exact relation between the UV and geometric cutoff for spherical regions	22		
	6.2 Exploration for annulus	24		
	6.3 Geometric regulator via the reflected entropy and the PEE	26		
7	Conclusion			
Re	References			

1 Regulators for entanglement entropy in quantum field theories

The ideas of quantum information theory have intersected more and more deeply with our understanding of quantum field theory, string theory and quantum gravity. One of the most important quantities is the entanglement entropy, which captures the bipartite entanglement in a pure state $|\Psi\rangle$. Dividing a quantum system into $A \cup \bar{A}$, the entanglement entropy between A and \bar{A} can be calculated by the von Newmann entropy of the reduced density matrix $\rho_A = {\rm Tr}_{\bar{A}} |\Psi\rangle\langle\Psi|$,

$$S_A = -\text{Tr}\rho_A \log \rho_A. \tag{1}$$

In condensed matter physics, the entanglement entropy has been used to distinguish new topological phases and characterize critical points, e.g., [1-5]. In high energy physics the Ryu-Takayanagi (RT) formula [6,7] relates quantum entanglement to spacetime geometry in the context of AdS/CFT [8-10] (the most well studied holography), which states that the (d+1)-dimensional gravity theories with asymptotically AdS boundary is equivalent to certain d-dimensional conformal field theories on the boundary. Hence the entanglement entropy becomes an important tool to study quantum gravity via holography, and furthermore the holography itself. Many important progresses along this line are cited and summarized in the following review articles [11-16] and the recently published book [17].

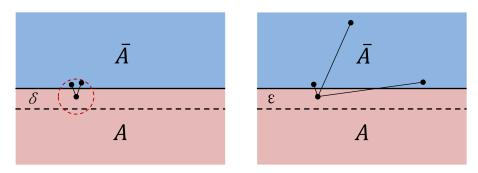


Figure 1: The δ neighbourhood of a point P consists of all the points whose distance from P is smaller than δ (see the region inside the dashed red circle). In the left figure, the UV regulator excludes the correlation between P and those inside the overlap between its δ neighbourhood and \bar{A} . While in the right figure, the geometric regulator exclude the correlation between P (in certain cutoff region) and all the degrees of freedom inside \bar{A}

Unlike its definition, the calculation of the entanglement entropy is a formidable task. Furthermore, the entanglement entropy in quantum field theory is divergent because of the

collection of the endless short-distance correlations, hence cannot be well-defined without a regulator. The role of the regulator is to subtract the divergent short-distance correlations from the entanglement entropy. However, the way we perform the regularization is highly non-unique. This will result in different values for the regularized entanglement entropy under different regularization schemes. The discussion on different types of regulators in the previous literature is far from clear. The mixing between the regulators has already caused ambiguities in our understanding of the entanglement entropy in quantum field theories. In this paper we will classify two different types of regulators, study their differences and show how they exactly match with each other in the special cases where the matching is possible.

The first type of regulators is to regulate the entanglement entropy at a small scale δ . Roughly speaking this regulator excludes all short-distance correlations below the scale δ when we "count" the entanglement between the region A and its complement \bar{A} . This regulator is depicted in the left figure of Fig.1. For any point whose distance from the boundary of A is smaller than δ , we exclude the correlation between degrees of freedom at this point and those inside a subregion of \bar{A} , which is the overlap between its δ neighborhood (region inside the red dashed circle) and \bar{A} . This type of regulators are familiar to us and the cutoff δ is usually called the UV cutoff. They have been applied in the replica trick [3, 4, 18] in quantum field theories and the Ryu-Takayangi (RT) formula [6,7,19] for holographic CFTs, which are among the most important ways to evaluate the entanglement entropy. The RT formula provides a simple and elegant way to calculate entanglement entropies in the context of AdS/CFT. More explicitly, for a subregion A in the boundary CFT and a minimal surface (or more generally an extremal surface) \mathcal{E}_A in the dual AdS bulk spacetime, where \mathcal{E}_A is anchored on the boundary ∂A of A, the RT formula states that the entanglement entropy of A is measured by the area of \mathcal{E}_A in Planck units

$$S_A = \frac{Area(\mathcal{E}_A)}{4G},\tag{2}$$

which provides a simpler routine to calculate entanglement entropy. In AdS/CFT the radius coordinate z represents the scale along the RG flow and the boundary is settled at z=0. The minimal surface \mathcal{E}_A is cut off at $z=\delta$ hence the entanglement entropy, which is related to its area, is regulated at the scale δ .

The second type of regulators are the geometric regulators. This type of regulators are based on quantities that capture certain types of correlation between two spacelike separated regions A and B. Usually the two regions does not share boundaries and $A \cup B$ is in a mixed state. It can be purified by another system C, hence $A \cup B \cup C$ is in a pure state (see the left figure of Fig.2). Let us write this quantity as C(A, B). To be a good candidate to regulate the entanglement entropy, firstly C(A, B) should be well defined hence is free from divergences, and secondly C(A, B) should possess the property of normalization,

$$C(A,B)|_{R\to \bar{A}} \to S_A. \tag{3}$$

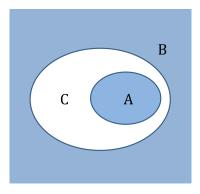
In the above prescription we let B approach \bar{A} while keeping A fixed. A more general configuration is to let both sides of the entangling surface approach. Consider a entangling surface that divide the total system into $A \cup \bar{A}$. Then we consider two regulated regions $A_{reg} \subset A$ and $\bar{A}^{reg} \subset \bar{A}$ and C being an infinitely narrow strip that contains the entangling surface between A and \bar{A} (see the right figure of Fig.2). The normalization is then given by the following requirement,

$$C(A^{reg}, \bar{A}^{reg})|_{A^{reg} \to A, \ \bar{A}^{reg} \to \bar{A}} \to S_A. \tag{4}$$

The width of the strip C should be lower bounded by a small constant ϵ to avoid divergence in $C(A^{reg}, \bar{A}^{reg})$. Note that, this type of regulators are very sensitive to how A^{reg} (\bar{A}^{reg}) approaches $A(\bar{A})$ as well as the geometric information of the entangling surface. Usually we will

set the width of the region C, as well as the distance between the entangling surface and the boundaries of C, to be a constant.

The geometric regulators (4) are definitely different from the UV cutoff which exclude short distance correlation below certain scale everywhere. The geometric regulators not only exclude the short-distance correlations within C but also the long-distance correlations between the degrees of freedom in C and those inside $A \cup B$ (see the right figure in Fig.1). In other words, one may regard the UV cutoff to be a cutoff in the energy-momentum space while the geometric cutoff to be a cutoff in spacetime.



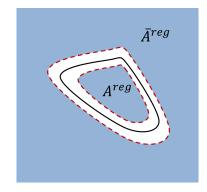


Figure 2: The quantity C(A, B) approaches the entanglement entropy under the geometric regulator. In the right figure, the black solid line is the boundary between the region A and its complement \bar{A} . We regularize these two regions to be A^{reg} and \bar{A}^{reg} , while the white region is the cut-off region $A^{cut} \cup \bar{A}^{cut}$ which should contain the boundary. The red dashed line are the boundaries between regularized regions and the cutoff regions.

So far there are two different quantities that have been proposed to be a natural regulator for entanglement entropy under the geometric regulator (4),

- the mutual information (MI) $\frac{1}{2}I(A, B)$ [20];
- the reflected entropy $\frac{1}{2}S_R(A, B)$ [21];

The treatment in [20] using MI is quite careful and successful for disk regions in 2+1 dimensional theories. They fix the width of C to be an infinitesimal constant ϵ , then they find that $I(A^{reg}, \bar{A}^{reg})$ has a similar expansion as the entanglement entropy, with an area term at the order $\mathcal{O}(\epsilon^{-1})$ and an universal term c_0 . By carefully putting the entangling surface at the middle of the strip C, they demonstrated that the contribution from the high energy physics to the MI $I(A^{reg}, \bar{A}^{reg})$ will not pollute the universal term c_0 in entanglement entropy. Hence they find a well defined way to determine the universal term c_0 in the entanglement entropy of a disk with a UV cutoff.

Also there is a similar prescription using the reflected entropy in [21]. The entanglement wedge is the region bounded by A, B and the RT surface $\mathcal{E}_{A\cup B}$. Let the mixed state ρ_{AB} be purified by an identical system A^*B^* with the same copy of Hilbert space and partition, the reflected entropy is then defined as the entanglement entropy $S_R(A,B) = S_{AA^*}$ (see [21] for details). It was proved that half of the reflected entropy $S_R(A,B)$ is given by the area of the minimal cross section of the entanglement wedge (EWCS) Σ_{AB} ,

$$\frac{1}{2}S_R(A,B) = \frac{Area(\Sigma_{AB})}{4G}.$$
 (5)

The way how the reflected entropy act as a natural regulator for entanglement entropy S_A is shown in Fig.3. Let C be the complement of $A \cup B$ and the whole system on the AdS boundary

 $A \cup B \cup C$ is in a pure state. The RT surface $\mathcal{E}_{A \cup B}$ is given by the two blue minimal surfaces, while Σ_{AB} is given by the solid brown minimal surface vertically anchored on $\mathcal{E}_{A \cup B}$. When we take the distance between A and B to be infinitesimal, the EWCS approaches the RT surface \mathcal{E}_A and is terminated by $\mathcal{E}_{A \cup B}$ at a small $z = \delta$.

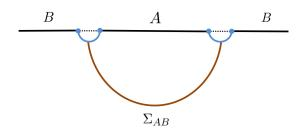


Figure 3: The boundary field theory is in a pure state and the compliment of $A \cup B$ is infinitesimal. The blue lines consist of the RT surface $\mathcal{E}_{A \cup B}$ and the brown line Σ_{AB} is the minimal cross section of the entanglement wedge \mathcal{W}_{AB} .

Based on the recent studies on the so-called *entanglement contour* [22] or *partial entanglement entropy* (PEE) [23–25], in this paper we propose the PEE to be the third quantity that can be taken as a natural regulator for the entanglement entropy under a geometric regulator. The *entanglement contour* characterizes the contribution from any site inside A to the entanglement entropy S_A . The additivity and normalization make the PEE a natural regulator for the entanglement entropy. The geometric regulator excludes the contribution from those degrees of freedom near the boundary, which is the origin of the divergence. For example in the right figure of Fig.1 we exclude the contribution from all the points whose distance from the boundary is smaller than ϵ . The evaluation of the entanglement entropy from PEE in $d \geq 3$ is the main topic of this paper.

The main structure of the paper is in the following. In section 2, we will briefly introduce the concept of entanglement contour and PEE and review recent progresses along this direction. Furthermore we will discuss the relation between the PEE and the so-called extensive mutual information (EMI). In section 3, we discuss how to use the entanglement contour to evaluate the entanglement entropy by taking a geometric cutoff. Unlike the previous studies, here we focus on the *entanglement contour* in higher dimensions ($d \ge 3$), where a subtlety to apply the ALC proposal for PEE need to be clarified. In section 4 we derive the entanglement contour function for static spherical regions in vacuum CFT in arbitrary dimensions. We firstly derive it via the Rindler method [26], then we rederive the contour function via the fine structure analysis of the entanglement wedge generalised from [23]. In section 5, based on the ALC proposal (12) and the entanglement contour function for spherical regions, we propose a prescription to derive the entanglement contour for annuli and spherical shells. In section 6, we consider the special case of spherical region and give an exact matching between the UV cutoff and geometric cutoff, hence exactly match the entanglement entropy evaluated by the RT formula and the one evaluated by the Rindler method. In section 7, we summarize on the main points of this paper.

2 The entanglement contour and partial entanglement entropy

The *entanglement contour* firstly introduced in [22] is a function that captures how much the degrees of freedom at each site of A contribute to the total entanglement entropy S_A . It gives a local measurement of the spatial structure of quantum entanglement. We denote this function as $s_A(\mathbf{x})$, where \mathbf{x} denotes the points in the region A. By definition in d-dimensional theories it satisfies the following basic requirement

$$S_A = \int_A s_A(\mathbf{x}) d\mathbf{x}^{(d-1)}. \tag{6}$$

Instead of studying the contour function directly, it is more convenient to study the *partial* entanglement entropy (PEE) $s_A(A_i)$ for any subset A_i of A, which captures the contribution from A_i to S_A and is defined by

$$s_A(A_i) = \int_{A_i} s_A(\mathbf{x}) dx^{(d-1)}. \tag{7}$$

In this paper we evaluate the entanglement entropies as a limit of the PEE. Also based on the *ALC proposal* [23, 24] and the *entanglement contour* for some highly symmetric regions, we can evaluate the entanglement entropy or *entanglement contour* for certain subregions with less symmetries, like annuli and spherical shells.

However, the fundamental definition based on the reduced density matrix for the PEE is still missing. According to its assumed physical meaning, the PEE $s_A(A_i)$ should capture certain type of the correlation between the subregion A_i of A and any complement system \bar{A} that purifies A. In order to manifest its role as certain correlation between two regions, it is more convenient to write is in the following way

$$s_A(A_i) = \mathcal{I}(A_i, \bar{A}). \tag{8}$$

Be careful not to confuse the PEE \mathcal{I} with the MI I. The expression $s_A(A_i)$ is more convenient to show the contribution distribution for S_A , while $\mathcal{I}(A_i, \bar{A})$ is more convenient to show the correlation structure between spacelike seprated regions.

The physical meaning of the PEE indicates that it should satisfy certain physical requiremetns¹, which we write in terms of $\mathcal{I}(A, B)$ in the following:

1. *Additivity*: if $B \cap C = \emptyset$ and both of B and C are spacelike separated from A, by definition we should have

$$\mathcal{I}(A, B \cup C) = \mathcal{I}(A, B) + \mathcal{I}(A, C). \tag{9}$$

- 2. *Invariance under local unitary transformations*: $\mathcal{I}(A, B)$ should be invariant under any local unitary transformations inside A or B.
- 3. *Symmetry*: for any symmetry transformation \mathcal{T} under which $\mathcal{T}A = A'$ and $\mathcal{T}B = B'$, we have $\mathcal{I}(A,B) = \mathcal{I}(A',B')$.
- 4. Normalization: $\mathcal{I}(A,B)|_{B\to \bar{A}} \to S_A$.
- 5. Positivity: $\mathcal{I}(A, B) \geq 0$.
- 6. Upper bound: $\mathcal{I}(A,B) \leq \min\{S_A,S_B\}$.

¹ The requirements 1-6 are firstly given in [22], while the requirement 7 is recently given in [25].

7. The permutation symmetry between A and B: $\mathcal{I}(A, B) = \mathcal{I}(B, A)$.

The requirement of the upper bound can be derived from the requirements 1, 4 and 5 hence is not independent. The requirement 7 is based on the assumption that $\mathcal{I}(A,B)$ is a measure of the correlation between A and B. This requirement gives non-trivial constraints for the PEE. For example consider the configuration in the left figure of Fig.2, the requirement 7 means,

$$\mathcal{I}(A,B) = s_{A \cup C}(A) = s_{B \cup C}(B) = \mathcal{I}(B,A). \tag{10}$$

The additivity significantly simplified the entanglement structure of the system. All PEEs are just a double summation of the elementary PEEs between two arbitrary sites,

$$\mathcal{I}(A,B) = \sum_{i \in A, j \in B} \mathcal{I}(i,j), \tag{11}$$

where $\mathcal{I}(i,j)$ is the PEE between the *i*th and *j*th site. In continuous systems like QFTs, the summation is replaced by integration and the PEE $\mathcal{I}(i,j)$ is replaced by the function $\mathcal{I}(\mathbf{x},\mathbf{y})$, where \mathbf{x} and \mathbf{y} are points in A and B respectively. In this paper we will focus on the *entanglement contour* or PEE in d-dimensional theories with $d \geq 2$.

The Gaussian formula [22, 27–33] applies to the Gaussian states in free theories. This is the first attempt to construct the *entanglement contour*. In the context of holography, a geometric construction [23, 34] gives an one-to-one correspondence between points on the boundary region A and the points on the RT surface \mathcal{E}_A , hence gives the *entanglement contour* function for A. We will introduce this holographic picture later in section 4. In the following we will briefly introduce the ALC proposal and the EMI formula for the PEE. So far the PEE calculated by all the existing proposals are highly consistent with one another, see for example [23, 25, 33, 34]. It implies that the PEE should be unique and well defined.

The additive linear combination proposal for PEE

In [23, 24], a simple proposal for the *partial entanglement entropy* is given, which claims that the PEE is given by a linear combination of entanglement entropies of certain subsets in A. It was shown [23-25, 35] to satisfy all the above 7 requirements using only the general properties of entanglement entropy. It can be applied to generic theories, but a definite order is required for the degrees of freedom in A in order to satisfy the additivity.

• The additive linear combination proposal (ALC) proposal: Given a region A and an arbitrary subset α , when there is a definite order inside A, thus it can be partitioned into three non-overlapping subregions $A = \alpha_L \cup \alpha \cup \alpha_R$ (one can consider the typical example where A is an interval divided into three subintervals) unambiguously, where α_L (α_R) is denoted as the subset on the left (right) hand side of α . In this configuration, the ALC proposal claims that

$$s_A(\alpha) = \frac{1}{2} \left(S_{\alpha_L \cup \alpha} + S_{\alpha \cup \alpha_R} - S_{\alpha_L} - S_{\alpha_R} \right) . \tag{12}$$

The ALC proposal can be used to calculate the *entanglement contour* for one dimensional regions in a generic theory, since there is a natural order along the spacial direction [23, 24].

In higher dimensions the natural order disappears. One may give an order to all the degrees of freedom inside *A* by hand. However, the PEE calculated by the *ALC proposal* depends on the order we give. Since the order is highly non-unique, the PEE calculated by the *ALC proposal* becomes ambiguous. In higher dimensions the *ALC proposal* only applies for highly symmetric configurations, where the contour function only depends on one coordinate as the order can be naturally defined along that coordinate. See Fig.5 for an example in 3-dimensions where the *entanglement contour* only depend on the radius coordinate.

The extensive mutual information formula for PEE

Note that, the requirements 2-7 are also satisfied by half of the MI $\frac{1}{2}I(A,B)$. Furthermore the additivity and positivity indicates that the PEE satisfies other two properties satisfied by the MI, the monotonicity

$$\mathcal{I}(A,BC) = \mathcal{I}(A,B) + \mathcal{I}(A,C) \ge \mathcal{I}(A,B), \tag{13}$$

and the Markov property (saturated)

$$\mathcal{I}(A,BC) + \mathcal{I}(A,CD) = \mathcal{I}(A,C) + \mathcal{I}(A,BCD). \tag{14}$$

In summary the physical requirements for the PEE coincide with the known ones for the MI plus the additivity.

In [36] the authors showed that, in Pincaré invariant theories the 7 requirements have a unique solution. If we further impose the conformal invariance this solution is explicitly given by the following formula

$$\mathcal{I}(A,B) = \kappa_{(d)} \int_{\partial A} d\sigma_A \int_{\partial B} d\sigma_B \frac{(n_A \cdot n_B)(\bar{n}_A \cdot \bar{n}_B) - (n_A \cdot \bar{n}_B)(\bar{n}_A \cdot n_B)}{|x_A - x_B|^{2(d-2)}}, \tag{15}$$

where ∂A and ∂B are the co-dimensional two boundaries of A and B, σ_A (σ_B) is the area element on ∂A (∂B), n_A and \bar{n}_A are unit vectors orthogonal to the surface ∂A and to each other $n_A \cdot \bar{n}_A = 0$. The constant κ_d could be determined by the requirement of normalization. The formula can also be arrived by assuming the twist operators to be exponentials of free fields on the boundaries ∂A and ∂B [37].

This formula (15) was originally used to describe the EMI, which is assumed to be the MI that is additive and may exist in some unknown theories. However, in [38] it was shown that even though the EMI satisfies all known requirements of MI in QFT, it does not correspond to the MI of any actual QFT or limit of QFT². This then implies that the known properties satisfied by MI are not enough to confine their solution to be the MI of actual QFTs. In [25] the EMI formula was also written as a linear combination of the subset entanglement entropies. This linear combination coincide with the *ALC proposal* rather than the MI. Hence from our point of view, in general CFTs it is more natural to interpret the EMI formula (15) as the PEE rather than the MI.

The EMI formula for the PEE have many advantages compared with the *ALC proposal*. Firstly it does not rely on the natural order for all the degrees of freedom inside A. Secondly it applies to a connected region in general dimensions with arbitrary shape. The disadvantage is that it only applies to CFTs while the *ALC proposal* applies to general theories. The calculations of $\mathcal{I}(A,\bar{A})$ for CFTs in various configurations have been carried out [39–42] using the EMI formula, and the results reproduce (not exactly) the expected behaviour for the entanglement entropies compared with those evaluated with a UV cutoff.

The bit threads configuration [43] also gives a natural picture for the *entanglement contour* in holographic theories. For a given region A and a bit thread configuration, the PEE $s_A(A_i)$ can be read by counting how many bit threads emanating from A_i eventually cross the RT surface \mathcal{E}_A and anchor on \bar{A} . Nevertheless, the bit threads configurations that give the maximal flux through A are highly non-unique [43]. This conflicts with our expectation that the *entanglement contour* should be unique. We suggest that further requirements should be imposed to bit threads in order to give the right *entanglement contour*. This is recently explored in [44] by applying the locking theorem [45,46] of bit threads to construct a concrete locking

²Except the free fermions in two dimensions [36].

scheme for the RT surfaces in the entanglement wedge. Other exploration of *entanglement* contour based on a specific bit thread configuration can be found in [35, 47, 48].

The *entanglement contour* gives a finer local measure for the entanglement structure. It has been shown to be particularly useful to characterize the spreading of entanglement when studying dynamical situations [22, 32, 35, 49]. The modular flow in two dimensions can be generated from the PEE [24]. The *entanglement contour* is also a useful probe of slowly scrambling and non-thermalizing dynamics for some interacting many-body systems [50]. Holographically, the PEE [23, 34] corresponds to bulk geodesic chords which is a finer correspondence between quantum entanglement and bulk geometry [34, 51]. Under some balanced condition, the PEE also gives the area of the entanglement wedge cross section [52]. The balanced PEE can be considered to be an generalization of the reflected entropy [21] to generic purifications of the bipartite system [52]. The first law of the *entanglement contour*, which captures local purtubation of the entanglement structure, was studied in [53]. In [49,54], the *entanglement contour* captures the spatially fine-grained picture of the entanglement structure of Hawking radiation, and is shown to be vanished for certain regions when the non-trivial island appears, hence gives more information than the page curve.

3 Entanglement entropy from entanglement contour and the ALC proposal in higher dimensions

3.1 PEE as a natural regulator of entanglement entropy

Since the distance between the degrees of freedom in A^{reg} and those in \bar{A}^{reg} are bounded from below, the PEE $\mathcal{I}(A^{reg},\bar{A}^{reg})$ should be free from divergence. In the special cases where $A=\alpha_L\cup\alpha\cup\alpha_R$ with the subsets in a natural order (see Fig.??), $\mathcal{I}(\bar{A},\alpha)$ can be given by the ALC proposal (12). Like the MI, the divergent area terms cancel with each other. Also if we let α_L and α_R approach the empty space, the PEE will recover the entanglement entropy S_A . Furthermore, it was recently pointed out in [49] that the linear combination in the ALC proposal is just a conditional mutual information

$$\mathcal{I}(\bar{A},\alpha) = \frac{1}{2}I(\alpha,\bar{A}|\alpha_L) = \frac{1}{2}I(\alpha,\bar{A}|\alpha_R),\tag{16}$$

which is a well defined quantity in quantum information.

Because of the additivity and normalization, it is quite natural using the PEE to evaluate the entanglement entropy under the geometric regulator (4). This is similar to the prescription of [20] using the MI, but the way the PEE approaches the EE should be different from the MI as they are different quantities. Since the PEE $s_A(A_i)$ is defined to capture the contribution from the subset A_i to S_A , it is straightforward to claim that the entanglement entropy S_A can be recovered by collecting contributions from all the degrees of freedom inside A, i.e. taking the limit $A_i \to A$ for $s_A(A_i)$. Note again that the geometric regulator not only excludes the short distance correlation across the boundary, but also the long range correlations between the cutoff region and $A^{reg} \cup \bar{A}^{reg}$.

In the previous literature, the entanglement entropies evaluated from the geometric regulator are usually used to reproducing the results with a UV cutoff. Our discussion on the difference between the UV regulator and the geometric regulator implies that this matching doesnot have a clear physical motivation. Subtleties or ambiguities will appear when we try to do the matching. For example, the ambiguity to reproduce the entanglement entropy evalutated from the RT formula using the Rindler method already appears in [26, 55]. In holographic CFTs the Rindler transformations map the static spherical region 0 < r < R to

the Rindler space $0 < u < \infty$ with infinitely far away boundaries (see section 4 for details). Since the Rindler transformations are symmetries of the theories, the entanglement entropy for the spherical region equals to the thermal entropy of the Rindler space. Due to the translation symmetries in the Rindler space, the entropy density (which is a contour function) is a constant that can be evaluated holographically. The thermal entropy is then regulated by introducing a cutoff for the volume of the Rindler spacetime. This is indeed a geometric regulator for the entropy via the PEE. More explicitly we exclude the contribution from the region $u > u_{max}$. The region in the original spacetime that is mapped to $u > u_{max}$ is just $R - \epsilon < r < R$, where ϵ is determined by u_{max} and is infinitesimal when u_{max} is infinitely large. If one take this ϵ to be the UV cutoff δ , the results from the Rindler method will not be consistent with those from the RT formula with the RT surface cut off at $z = \delta$.

Also, in the appendix D.1 of [20], the authors considered a free massless scalar with d=3 and studied the entanglement entropy for a disk region via the Rindler method. In this case the entropy density in the Rindler spacetime can be obtained via the heat kernel method. Again one can evaluate the entanglement entropy by regulating the volume of the Rindler spacetime with u_{max} . When mapping back to the original spacetime, this prescription is just evaluating the entanglement entropy from the PEE with a geometric regulator ϵ . Expanding the entanglement entropy with respect to ϵ , we will find that the term c_0 at the order $\mathcal{O}(\epsilon^0)$ is not the universal term c_0^{scalar} in the entanglement entropy with a UV cutoff [55, 56]. Instead they are related by the following relation,

$$c_0 = \frac{3}{2}c_0^{scalar}. (17)$$

In [26,55], this ambiguity was hidden by choosing another cutoff for the volume of the Rindler spacetime, which we call u'_{max} . It is determined by the requirement that, the cutoff points with $u=u'_{max}$ on the horizon in the Rindler bulk spacetime are mapped to the points on the RT surface with $z=\delta$. This choice reproduce the entanglement entropy from the RT formula. However it is not natural in the Rindler method as it contains further input from holography. On the field theory side the points with $u=u'_{max}$ are mapped to the points with $r=R-\epsilon$ with $\epsilon\neq\delta$. In other words, in order to reproduce the entanglement entropy with a UV cutoff δ , we should collect the contribution from the degrees of freedom in $0< r< R-\epsilon$, with ϵ and δ related by a relation that is not well understood.

In summary, in a generic configuration entanglement entropies regulated by the UV and geometric cutoff will not match with each other. The point we want to stress is that, the mismatching does not indicate that the entanglement entropy regulated by the geometric regulators is not correct. We should not mix between the UV and geometric cutoffs. However in some special configurations, it is meaningful to conduct this matching. This happens when the geometric information in the geometric regulator can be characterized by a single parameter. For example, the spherical regions and infinitely long strips with the width of the cutoff regions being a constant ϵ . See section 6 for an explicit example.

3.2 Subtleties in the ALC proposal in higher dimensions

Now we evaluate the entanglement entropy using PEE with a geometric regulator,

$$S_A = \mathcal{I}(A^{reg}, \bar{A}^{reg})|_{A^{reg} \to A, \bar{A}^{reg} \to \bar{A}}.$$
 (18)

The geometric regularization has the following disadvantages.

• Firstly, the value of the regularized S_A depends on how we take the limit, and furthermore there exists an infinite number of different ways to take the limit.

• Secondly, one can take a similar geometric regularization for $S_{\bar{A}}$. We may expect the existence of a "natural" regularization of $S_{\bar{A}}$ in accordance with the one of S_A thus the universal relation $S_A = S_{\bar{A}}$ can be satisfied. However, this "natural" regularization for $S_{\bar{A}}$ is not obvious to us.

• At last in the *ALC proposal* (12), the left hand side is a finite PEE that is independent from the regularization scheme while the right hand side is a linear combination of the entanglement entropies which are all divergent and depend on the regularization scheme. The validity of (12) is subtle.

In 2-dimensional theories, these disadvantages will not manifest since the boundaries are only points with no geometric information. In higher dimensions they will severely spoil the validity of the *ALC proposal*. In order to avoid the above disadvantages, we will focus on the configurations satisfying the following requirements,

- 1. The configuration should have enough symmetries, thus the contour functions only depend on one coordinate.
- 2. The cutoff region should also respect the symmetries.
- 3. The subset entanglement entropies should all be evaluated from the PEE under the same geometric regularization scheme. In other words we should exclude the same class of local partial entanglement while evaluating all the subset entanglement entropies in (12).

The first and second requirements gives a natural order for the degrees of freedom in the system hence eliminate the ambiguities. More importantly this geometric regularization can be characterized by a single parameter, thus the entanglement entropy evaluated under this regulators can possibly match with those regularized by UV cutoff (see section 6). We call these configurations the *quasi-one-dimensional* configurations. The third requirement is substantial for the validity of the universal relation of $S_A = S_{\bar{A}}$ and solves the subtlety of (12).

How can the relation $S_A = S_{\bar{A}}$ be satisfied? We divide the region $A = A^{reg} \cup A^{cut}$, where A^{cut} represents the degrees of freedom near the boundary whose contribution is excluded. Also we conduct a similar decomposition $\bar{A} = \bar{A}^{reg} \cup \bar{A}^{cut}$ for \bar{A} . According to the normalization requirements $S_A = s_A(A^{reg})|_{A^{reg} \to A}$, the entanglement entropy S_A (or $S_{\bar{A}}$) can be evaluated by the PEE under the limits $A^{reg} \to A$ (or $\bar{A}^{reg} \to \bar{A}$),

$$S_A = s_A(A^{reg}) = \mathcal{I}(A^{reg}, \bar{A}) = \mathcal{I}(A, \bar{A}) - \mathcal{I}(A^{cut}, \bar{A}), \tag{19}$$

$$S_{\bar{A}} = s_{\bar{A}}(\bar{A}^{reg}) = \mathcal{I}(\bar{A}^{reg}, A) = \mathcal{I}(A, \bar{A}) - \mathcal{I}(\bar{A}^{cut}, A). \tag{20}$$

It is clear that the above regularization for A and \bar{A} excludes different types of short distance PEE, hence in general $S_A \neq S_{\bar{A}}$. More explicitly, in the first case \bar{A}^{cut} is taken to be vanished, while in the second case A^{cut} is vanished.

If we want to keep $S_A = S_{\bar{A}}$, it is more natural to fix the region $A^{cut} \cup \bar{A}^{cut}$ when evaluating the entanglement entropy in both sides, thus

$$S_A = \mathcal{I}(A^{reg}, \bar{A}^{reg}) = \mathcal{I}(\bar{A}^{reg}, A^{reg}) = S_{\bar{A}}. \tag{21}$$

Then the universal relation $S_A = S_{\bar{A}}$ is just a limit of the relation (10), where A, B, C can be taken as A^{reg} , \bar{A}^{reg} and $A^{cut} \cup \bar{A}^{cut}$ respectively. One can take either A^{cut} or \bar{A}^{cut} to be vanished as long as the boundary is contained in $A^{cut} \cup \bar{A}^{cut}$, hence the divergent contribution is removed. Although the entanglement entropy is still scheme dependent, the relation $S_A = S_{\bar{A}}$ will always hold as long as the class of short distance PEE we exclude is fixed.

This requirement also solves the subtlety when applying (12). Decomposing the subsets α , α_L , α_R in (12) into the regularized region and cutoff region, for example $\alpha = \alpha^{reg} \cup \alpha^{cut}$, then the subset entanglement entropies can be written as a PEE, for example,

$$S_{\alpha_t \cup \alpha} = \mathcal{I}(\alpha_I^{reg} \cup \alpha_I^{cut} \cup \alpha_I^{reg} \cup \alpha_I^{cut}, \bar{A}^{reg} \cup \bar{A}^{cut} \cup \alpha_R^{reg} \cup \alpha_R^{cut}). \tag{22}$$

Due to the additivity, the above expression can furthermore be decomposed as a summation of the PEEs between smaller divided regions, for example $\mathcal{I}(\alpha_L^{reg}, \bar{A}^{reg})$. Similarly we decompose the other subset entanglement entropies in (12), then we have

$$\frac{1}{2} \left(S_{\alpha_L \cup \alpha} + S_{\alpha \cup \alpha_R} - S_{\alpha_L} - S_{\alpha_R} \right) = \mathcal{I}(\alpha, \bar{A}), \tag{23}$$

which exactly reproduces the left hand side of (12) which is totally scheme independent with no subtlety when α does not share boundaries with A. We summarize that, the validity of (12) requires that, firstly we should evaluate the subset entanglement entropies using geometric regulators, secondly, the cutoff region should be the same while evaluating all the subset entanglement entropies.

So far we do not need the configurations to be *quasi-one-dimensional*. However, in order to apply the *ALC proposal* and compare with the know results with a UV cutoff, we will require the whole configuration, including the the theory, regions and regularization scheme, to respect enough symmetries. For example, see the configuration in Fig.4 with rotation symmetries.

We should always keep in mind that, the subset entanglement entropies in the *ALC pro*posal should be evaluated by certain limits of the PEEs with the fixed cutoff region. Plugging the entanglement entropies calculated by, for example the RT formula, into (12) will spoil the validity of this proposal.

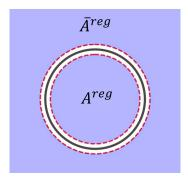


Figure 4: Here both of the region and the geometric regulator respect the rotation symmetries.

3.3 Derivative version of the ALC proposal

Here we derive a derivative version of the *ALC proposal*. We take the spherical shells as a typical example for the *quasi-one-dimensional* configurations. For example see Fig.5, where the cutoff regions do not show up. The whole configuration respects the rotation symmetries, and the *entanglement contour* $s_A(r)$ only depends on the radius coordinate. In order to get the contour function from the *ALC proposal*, we chose A_2 to be an infinitely narrow shell that cover the region $r \to r + dr$ with $dr \to 0$. The area of the (d-2)-dimensional spherical surface with unit radius is denoted by

$$\Omega_{d-2} = \frac{2\pi^{\frac{d-1}{2}}}{\Gamma\left(\frac{d-1}{2}\right)}.$$
(24)

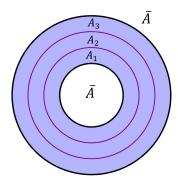


Figure 5: In the above figure we set $A = A_1 \cup A_2 \cup A_3$ to be an annulus whose inner and outer radio is R_1 and R_2 . It is divided into three smaller annuluss by the two purple circles.

Under the limit $dr \rightarrow 0$, according to (12) we have

$$s_A(A_2) = s_A(r)r^{d-2}\Omega_{d-2}dr = \frac{1}{2}\left(\left(S_{A_1 \cup A_2} - S_{A_1}\right) - \left(S_{A_3} - S_{A_3 \cup A_2}\right)\right)$$
(25)

Since the inner boundary of A_1 is fixed, S_{A_1} can be written as a function of the radius of its outer boundary $S_{A_1}(r)$. We can take $S_{A_1 \cup A_2} - S_{A_1}$ as a perturbation of S_{A_1} , i.e. $S_{A_1}(r+dr) - S_{A_1}(r)$. Similarly $S_{A_3} - S_{A_3 \cup A_2} = S_{A_3}(r+dr) - S_{A_3}(r)$, where we fixed the outer boundary of A_3 . Then it is easy to see that,

$$s_A(r) = \frac{1}{2r^{d-2}\Omega_{d-2}} \partial_r \left(S_{A_1}(r) - S_{A_3}(r) \right), \tag{26}$$

which is the derivative version of the *ALC proposal* (12). It has been discussed in [35] for 2-dimensional cases.

4 Entanglement contour for spherical regions in CFTs

In this section we derive the *entanglement contour* for spherical regions in general dimensional CFTs in the context of AdS/CFT. The derivation will be carried out with the Rindler method and the fine structure of the entanglement wedge respectively. This contour function is not only interesting by itself, but also the key ingredient for our derivation of the entanglement entropy and *entanglement contour* for spherical shells in the next section.

The *entanglement contour* functions for static spherical regions in *d*-dimensional CFTs has been proposed in an earlier paper [35] based on certain explicit constructions [57] of bit thread configurations [43] on the gravity side. This specific bit thread configuration [57] requires the bit threads to follow the bulk geodesics normal to the RT surface. However the bit threads configurations are highly non-unique and any configuration can give a different contour function for the spherical region. The proposal in [35] coincides with our results.

4.1 Entanglement contour from the Rindler method

The Rindler method is developed in [26] to calculate holographic entanglement entropies for static spherical regions in the context of AdS_{d+1}/CFT_d . Here we focus on the story on the field theory side, where a static spherical region A is considered in the vacuum state of a CFT on a d-dimensional manifold B. The Rindler method constructs the conformal transformation

 \mathcal{R} that maps the causal development \mathcal{D}_A of A to a Rindler spacetime \tilde{B} with infinitely far away boundary. Since the mapping $\mathcal R$ is a symmetry transformation, the entanglement entropy S_A is mapped to the thermal entropy $S_{\tilde{R}}$ of the Rindler spacetime. Furthermore, according to the requirements of PEE, the entanglement structure should also be invariant under R. More explicitly if \tilde{B}_i in \tilde{B} is the image of the subset A_i of A under the Rindler transformation \mathcal{R} , then we should have

$$s_A(A_i) = s_{\tilde{B}}(\tilde{B}_i). \tag{27}$$

Taking A_i to be an arbitrary site inside A_i , the above relation gives a unique mapping between the entanglement contour function of \tilde{B} and the one of A.

The state in the Rindler spacetime \ddot{B} is a thermal state with translation symmetries along all the spacial directions. Again according to the symmetry requirements, the contour function in \tilde{B} is just a constant. So we can directly get the contour function $s_A(r)$ by mapping the flat contour in \tilde{B} back to the region A using the inverse mapping of \mathbb{R}^3 .

In the following we list the metrics on B and \tilde{B} , and the Rindler transformation \mathcal{R}^4 between them [26],

$$B: ds^{2} = -dt^{2} + dr^{2} + r^{2}d\Omega_{d-2}^{2},$$
(28)

$$\tilde{B}: ds^2 = -d\tau^2 + R^2 \left(du^2 + \sinh^2 u d\Omega_{d-2}^2 \right),$$
 (29)

$$\tilde{B}: ds^{2} = -d\tau^{2} + R^{2} \left(du^{2} + \sinh^{2} u d\Omega_{d-2}^{2} \right),$$

$$\mathcal{R}: \left\{ t = R \frac{\sinh(\tau/R)}{\cosh u + \cosh(\tau/R)}, \quad r = R \frac{\sinh u}{\cosh u + \cosh(\tau/R)} \right\}.$$
(29)

Here R is the radius of the spherical region A. For simplicity we only consider static configurations, thus we set $t = \tau = 0$. The Rindler transformation \mathcal{R} then reduces to,

$$\mathcal{R}: r = R \tanh(\frac{u}{2}). \tag{31}$$

It is clear from (31) that the region $0 \le u < \infty$ in \tilde{B} covers the spherical region $0 \le r < R$, which is just the region A we consider.

Like the entanglement entropy, the thermal entropy $S_{\tilde{B}}$ is also divergent due to the infinite volume of \tilde{B} . The next key step of the Rindler method is to regularize $S_{\tilde{B}}$ by regularizing the volume of \tilde{B} . In other words we only collect the contribution from the region $0 \le u \le u_{\text{max}}$ where u_{max} is the cutoff the volume of \tilde{B} . This regulator definitely belongs to the geometric regulator using PEE. The cutoff region in \tilde{B} is mapped to the region $R - \epsilon < r < R$, which is the cutoff region in the original spacetime B. According to (31), u_{max} and ϵ are related by,

$$R - \epsilon = R \tanh(\frac{u_{\text{max}}}{2}). \tag{32}$$

Then we work out the contour function $s_A(r)$ based on the flat contour function $s_{\tilde{B}}(u)$ of \tilde{B} , which is given by

$$s_{\tilde{B}}(u) = C = \frac{S_{\tilde{B}}}{Volume(\tilde{B})}.$$
(33)

³The above argument can explain the idea [29,58] of identifying the inverse of the local weight function, which multiplies the local operator T_{00} in the corresponding modular Hamiltonian K_A , as the *entanglement contour* function, i.e., $K_A \propto \int_{x \in A} \frac{T_{00}}{s_A(x)} dx^{d-1}$.

 $^{^4}$ To map from B to $ilde{B}$, the Rindler transformation $\mathcal R$ should be followed by a Weyl transformation that eliminates the overall prefactor of the metric in \tilde{B} . We did not write it down because it is spurionic [59] thus does not change the thermal partition function in \tilde{B} .

Holographically, the thermal entropy $S_{\tilde{B}}$ equals to the thermal entropy of a (d+1)-dimensional hyperbolic black hole⁵ [26]

$$ds^{2} = \frac{d\rho^{2}}{\rho^{2}/L^{2} - 1} - (\rho^{2}/L^{2} - 1)d\tilde{\tau}^{2} + \rho^{2}(du^{2} + \sinh^{2}ud\Omega_{d-2}^{2}), \tag{34}$$

where $L = Re^{\beta}$ is the AdS radius, $\tilde{\tau} = e^{-\beta}\tau$ and β is a constant. Using Wald's entropy formula the thermal entropy of the hyperbolic black hole is then given by

$$S_{\tilde{B}} = \frac{c}{6} \int_{0}^{u_{\text{max}}} du \, (\sinh u)^{d-2} \Omega_{d-2}$$
 (35)

Note that

$$Volume(\tilde{B}) = \int_0^{u_{\text{max}}} du \, R^{d-1} (\sinh u)^{d-2} \Omega_{d-2}, \qquad (36)$$

thus we have

$$C = \frac{c}{6} \frac{1}{R^{d-1}} \tag{37}$$

Since the thermal entropy $S_{\tilde{B}}$ equals to the entanglement entropy S_A , we have

$$S_{A} = \int_{0}^{R-\epsilon} dr s_{A}(r) r^{d-2} \Omega_{d-2} = \mathcal{C} \int_{0}^{u_{\text{max}}} du R^{d-1} (\sinh u)^{d-2} \Omega_{d-2}.$$
 (38)

Plugging (31) (32) and (37) into the above equation we get the contour function for (d-1)-dimensional balls with radius R,

$$s_A(r) = \frac{c}{6} \left(\frac{2R}{R^2 - r^2} \right)^{d-1} . \tag{39}$$

As a consistency check, we consider the d=2 case. According to (39) we have

$$S_A = 2 \int_{r=0}^{r=R-\epsilon} s_A(r) dr = \frac{c}{3} \log \frac{2R}{\epsilon} + \mathcal{O}(\epsilon)$$
 (40)

which exactly matches with the entanglement entropy for an interval with length l=2R evaluated by the RT formula or the replica trick. As we have mentioned before, in 2-dimensional theories, the mixing between the two types of regulators only affects the entanglement entropy at order $\mathcal{O}(\epsilon)$, hence can be omitted. Later we will see that, this effect can not be omitted in higher dimensions.

⁵Here we use holography to calculate the thermal entropy $S_{\bar{B}}$. The prescription works also for non-holographic CFTs since there are other methods for the evaluation of the thermal entropy. When d=2, $S_{\bar{B}}$ can be calculated by Cardy-formula without holography. In higher dimensions the thermal entropy can also be evaluated via the heat kernel approach [60], see for example [20,61]. Furthermore, the Rindler method is also generalized to other 2-dimensional field theories like the warped CFT and field theories invariant under the BMS₃ group (BMSFT) in [62,63] where the thermal entropy of the Rindler space can be calculated using Cardy-like formulas (see also [64–67]) as well as holography.

⁶Here $\frac{c}{6} = a_d^* \frac{2\Gamma(d/2)}{\pi^{d/2-1}}$. When d is even, a_d^* is precisely equal to the coefficient of the A-type trace anomaly in the CFT. See [26, 68] for details.

4.2 Entanglement contour from the fine structure of the entanglement wedge

In the context of AdS_3/CFT_2 , a holographic picture for the *entanglement contour* of a single interval was given in [23]. It was shown that the entanglement wedge can be sliced by the *modular slices*⁷, which are two-dimensional surfaces defined as the orbits of the boundary modular flow lines under the bulk modular flow (the blue surface in the left figure in Fig.6). Each modular slice intersects with the interval A on a point P and its RT surface \mathcal{E}_A on \tilde{P} . It was argued that when we apply the replica trick on both of the boundary CFT and the bulk spacetime, cyclically gluing the point P induces a replica story on the corresponding modular slice and turns on the conic defect at \tilde{P} , which turns on the nonzero contribution to S_A from \tilde{P} following the Lewkowycz-Maldacena prescription [69]. This gives a fine correspondence between the points on A and the points on \mathcal{E}_A , which perfectly matches which our interpretation of the *entanglement contour*. In the same sense, the PEE $S_A(A_i)$ is just given by

$$s_{A}(A_{i}) = \frac{Area\left(\mathcal{E}_{i}\right)}{4G},$$
(41)

where \mathcal{E}_i is just the part of \mathcal{E}_A that correspond the subset A_i under this fine correspondence. See the right figure in Fig.6 for a graphical description of this correspondence. Also the similar construction is conducted for WCFT in [34] in the context of AdS₃/WCFT correspondence [64,70].

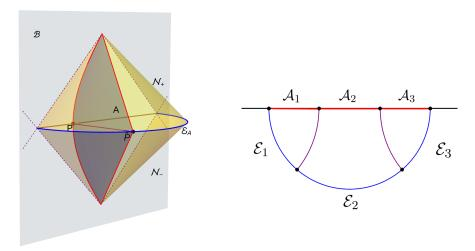


Figure 6: Figures extracted from [52], licenced under CC-BY 4.0. The left figure shows the slicing of the entanglement wedge with modular slices (the blue surface with red boundaries). The right figure shows a time slice of the entanglement wedge and the correspondence between the partial entanglement entropies and geodesic chords on \mathcal{E}_A . The purple lines are where the modular slices intersect with the time slice.

Here we generalize the above construction to static spherical regions A in higher dimensions. For spherical regions, the modular Hamiltonian is local and generates a local geometrical flow which we call the modular flow. The modular flow in the Rindler spacetime is parametrized by the Rindler time. One can extend the Rindler transformations in the boundary field theory to the bulk. The bulk Rinder transformations will map the entanglement wedge \mathcal{W}_A of A to a hyperbolic black hole \widetilde{AdS}_{d+1} (34), which can be written as a slicing of

⁷Like the Rindler method, the fine structure analysis for the entanglement wedge can also be generalized to the warped CFT and BMSFTs [34].

AdS₂ spacetime,

$$\widetilde{AdS}_{d+1} = AdS_2 \times \mathcal{H}_{d-1}. \tag{42}$$

Here \mathcal{H}_{d-1} is the (d-1)-dimensional hyperbolic plane. Under the bulk Rindler transformation the region, A is mapped to a time slice \tilde{A} on the boundary of the \widetilde{AdS}_{d+1} , while the RT surface \mathcal{E}_A is mapped to the horizon $\rho=L$ of the hyperbolic black hole, which we denoted by $\tilde{\mathcal{E}}_A$. Since \widetilde{AdS}_{d+1} corresponds to a thermal state, the modular Hamiltonian is just the ordinary Hamiltonian in \widetilde{AdS}_{d+1} . In other words the bulk modular flow in \mathcal{W}_A maps to the time evolution in \widetilde{AdS}_{d+1} . The modular slices in \widetilde{AdS}_{d+1} are simply the AdS_2 slices at a fixed point on the hyperbolic plane \mathcal{H}_{d-1} .

The bulk and boundary modular flow in \mathcal{W}_A can be obtained from the Rindler time in \widetilde{AdS}_{d+1} by the inverse Rindler transformations, which is a complicated task. Instead of constructing the modular slices directly in \mathcal{W}_A [23], here we study fine structure in the Rindler \widetilde{AdS}_{d+1} at first. This gives a fine correspondence between the points on \widetilde{A} and those on $\widetilde{\mathcal{E}}_A$. This is much simpler since the modular slices in \widetilde{AdS}_{d+1} are just the AdS $_2$ slices. Any pair of points \widetilde{A} and $\widetilde{\mathcal{E}}_A$ have the same coordinates in \mathcal{H}_{d-1} . This simple fine correspondence in \widetilde{AdS}_{d+1} is just what maps to the fine correspondence in \mathcal{W}_A .

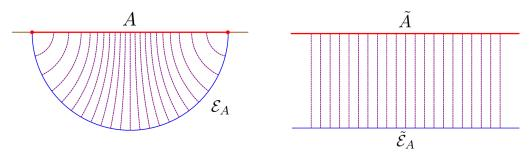


Figure 7: The left figure is extracted from [52], licenced under CC-BY 4.0. Here we have chosen a time slice and fixed all the angular coordinates in the original Poincare AdS_{d+1} as well as the hyperbolic black hole \widetilde{AdS}_{d+1} (34). The dashed purple lines are the intersection between modular slices and the time slice, they are also geodesics normal to the RT surface \mathcal{E}_A and the horizon of the hyperbolic black holes $\tilde{\mathcal{E}}_A$.

Since we consider the static configurations, we take a time slice for both of the original and Rindler spacetime. The modular slices in \widetilde{AdS}_{d+1} intersect with the time slice at lines along the ρ coordinate (see the dashed purple lines in the right figure of Fig.7). The fine correspondence in \widetilde{AdS}_{d+1} straightforwardly shows that the contour function in \widetilde{A} is flat, which is consistent with our previous statement based on the symmetry requirement. These intersection lines can also be determined by the following two properties, firstly they intersect with the horizon $\widetilde{\mathcal{E}}_A$ vertically, secondly they are also geodesics in \widetilde{AdS}_{d+1} . These two properties are kept by their images when mapping back to \mathcal{W}_A . In other words, any point P on A and its partner point \widetilde{P} on \mathcal{E}_A are connected by static geodesics normal to \mathcal{E}_A (see the dashed purple lines in the left figure of Fig.7).

We set the radius of the spherical region A to be R, its RT surface in Poincaré AdS_{d+1}^{8} is then given by

$$\mathcal{E}_A: \ z^2 = R^2 - r^2. \tag{43}$$

⁸Here we use the following metric $ds^2 = \frac{1}{z^2} \left(-dt^2 + dr^2 + r^2 d\Omega_{d-2}^2 + dz^2 \right)$ where z is the radius coordinate in the bulk.

Using those static geodesics normal to \mathcal{E}_A , we find that the points with radius r in A correspond to the points on the RT surface \mathcal{E}_A with radius \bar{r} via the following relation

$$r = \frac{\bar{r}R}{\sqrt{R^2 - \bar{r}^2 + R}} \,. \tag{44}$$

Note that the above relation is independent from the spacetime dimension d.

According to the fine correspondence, we have

$$s_A(r)r^{d-2}\Omega_{d-2}dr = \frac{1}{4G}\sqrt{\frac{R^2\bar{r}^{2(d-2)}}{(R^2-\bar{r}^2)^d}}\Omega_{d-2}d\bar{r},$$
(45)

where the left-hand side is the PEE of a thin annulus at r with the width dr while the right hand side is the area of the subregion on the RT surface corresponding to that annulus. Plugging the fine correspondence relation (44) into the above equation, we immediately get

$$s_A(r) = \frac{1}{4G} \left(\frac{2R}{R^2 - r^2} \right)^{d-1} \tag{46}$$

which reproduces the result (39) from the Rindler method.

5 Entanglement entropy and entanglement contour for annuli and spherical shells

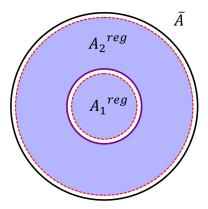


Figure 8: We consider a disk region A which is divided into a concentric smaller disk and an annulus $A = A_1 \cup A_2$. The white region bounded by the solid circle boundaries and the red dashed circles are the cutoff regions when we evaluate the entanglement entropies S_A and S_{A_1} in the ALC proposal. The cutoff region for \bar{A} is taken to be empty.

Based on the contour function for spherical regions (39) and the *ALC proposal*, in this section we derive the *entanglement contour* and entanglement entropy for annulus and spherical shells in general dimensional CFTs. Firstly we consider the region A to be a disk and its partition into a concentric smaller disk A_1 and an annulus A_2 , see Fig.8. Note that, since there are only two relevant subsets, the *ALC proposal* (12) reduces to the following equation,

$$S_{A_2} = S_A + S_{A_1} - 2s_A(A_1). (47)$$

Our strategy to derive the entanglement entropy for annuli is the following

1. Calculate the partial entanglement entropies $s_A(A_1)$ and evaluate the entanglement entropies S_A and S_{A_1} based on the contour function for the spherical region (39). When evaluating S_A (or S_{A_1}), we integrate the contour function from r=0 to a radius that is slightly smaller than the radius of A (or A_1). This corresponds to the choice of the cut-off region shown in Fig.8. Furthermore we fixed the width of all the cutoff regions to be an infinitesimal constant ϵ .

- 2. Evaluate the entanglement entropy of the annulus S_{A_2} using (47). Since the validity of the *ALC proposal* requires the cutoff region to be the same, the S_{A_2} we get in such a way is also regularized by the cutoff regions shown in Fig.8.
- 3. Then we consider another configuration where an annulus A is subdivided into two smaller annuli A_1 and A_2 , see Fig.9. In order to use the entanglement entropy for annulus we get in the previous step, we choose the cutoff regions at all the boundaries as in Fig.9. More explicitly, for either of the two annuli the cutoff region at the outer boundary is inside the annulus, while the cutoff region at the inner boundary is outside the annulus, which is the same as Fig.8. Plugging the entanglement entropy for annuli into the derivative version of the *ALC proposal*, then we get the *entanglement contour* function for annuli.
- 4. Based on the contour function for annuli, we evaluate the entanglement entropy for annuli with other choice of the cutoff regions.

Let us begin with Fig.8. We set the radius of A to be R_2 and the radius of A_1 to be R_1 . The entanglement contour function for disks is given by (39) with d = 3. So we can easily get the regularized entanglement entropy for disks A and A_2 ,

$$S_{A} = \int_{0}^{R_{2} - \epsilon} \frac{c}{6} \left(\frac{2R_{2}}{R_{2}^{2} - r^{2}} \right)^{2} 2\pi r \, dr = \frac{2\pi c}{3} \frac{(R_{2} - \epsilon)^{2}}{\epsilon (2R_{2} - \epsilon)},$$

$$S_{A_{1}} = \int_{0}^{R_{1} - \epsilon} \frac{c}{6} \left(\frac{2R_{1}}{R_{1}^{2} - r^{2}} \right)^{2} 2\pi r \, dr = \frac{2\pi c}{3} \frac{(R_{1} - \epsilon)^{2}}{\epsilon (2R_{1} - \epsilon)}.$$

$$(48)$$

The PEE $s_A(A_1)$ is calculated by

$$s_A(A_1) = \int_0^{R_1} \frac{c}{6} \left(\frac{2R_2}{R_2^2 - r^2} \right)^2 2\pi r \, dr = \frac{2\pi c R_1^2}{3 \left(R_2^2 - R_1^2 \right)}. \tag{49}$$

Then according to (47) we can straightforwardly get the entanglement entropy of any annulus with outer and inner radius being R_2 and R_1 respectively,

$$S_{annulus} = \frac{2\pi c}{3} \left(\frac{(R_2 - \epsilon)^2}{(2R_2 - \epsilon)\epsilon} + \frac{(R_1 - \epsilon)^2}{(2R_1 - \epsilon)\epsilon} - \frac{2R_1^2}{R_2^2 - R_1^2} \right).$$
 (50)

Note again that, the above result is evaluated under the special choice of the cutoff region shown Fig.8.

Then we turn to the configuration in Fig.9 where A changes to be an annulus. Again we denote the outer and inner radius of A to be R_2 and R_1 . We divide A into two thinner annuli A_1 and A_2 by a circle r = R which satisfies $R_1 \le R \le R_2$. Since we will use the formula (50) to evaluate the entanglement entropies for the subsets A_1 and A_2 , the cutoff regions has been properly set and fixed as in Fig.9. Again all the cutoff regions are narrow annuli with the same

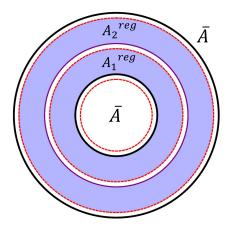


Figure 9: The partition of an annulus $A = A_1 \cup A_2$ with rotation symmetry. The the white thin annuli are the cutoff regions at each boundary. The width of all the cutoff annuli is set to be ϵ .

width ϵ . Under this configuration we immediately get,

$$S_{A_1} = \frac{2\pi c}{3} \left(\frac{2R_1^2}{R_1^2 - R^2} + \frac{(R - \epsilon)^2}{(2R - \epsilon)\epsilon} + \frac{(R_1 - \epsilon)^2}{(2R_1 - \epsilon)\epsilon} \right), \tag{51}$$

$$S_{A_2} = \frac{2\pi c}{3} \left(\frac{2R^2}{R^2 - R_2^2} + \frac{(R_2 - \epsilon)^2}{(2R_2 - \epsilon)\epsilon} + \frac{(R - \epsilon)^2}{(2R - \epsilon)\epsilon} \right). \tag{52}$$

Since R_1 and R_2 are fixed, S_{A_1} and S_{A_2} are functions of R. Then we plug the above equations into (26) and get the contour function for a general annulus with its outer and inner radius being R_2 and R_1 ,

$$s_{annulus}(r) = \frac{1}{4\pi r} \partial_R \left(S_{A_1} - S_{A_2} \right) |_{R \to r} = \frac{2c}{3} \left(\frac{R_2^2}{\left(r^2 - R_2^2 \right)^2} + \frac{R_1^2}{\left(r^2 - R_1^2 \right)^2} \right). \tag{53}$$

We want to stress that, unlike the entanglement entropy, the contour function is scheme independent. We will always get the contour function (53) as long as the cutoff regions are fixed while applying the *ALC proposal*.

We can take two interesting limits. Firstly, when the inner boundary $R_1 \to 0$, the annulus becomes a disk. As expected the contour function (56) with $R_1=0$ recovers the contour function for spherical regions (39) with d=3. Secondly, let us set $R_2=R_1+L$ and take the limit $R_1\to\infty$ while keeping L finite. Under this limit the annulus becomes a strip of width L, and the contour function (53) gives the contour function for strips. Let us define $x=R_1+\frac{L}{2}$ hence x=0 locates at the center of the strip, the contour function is then given by,

$$s_{strip}(x) = \frac{2c}{3} \left(\frac{1}{(L - 2x)^2} + \frac{1}{(L + 2x)^2} \right).$$
 (54)

Using the *entanglement contour* function (53), we can also evaluate the entanglement entropy for annuli under under other regularization schemes. We consider a regularized region

$$A^{reg}: \{R_1 + \epsilon_1 \le r \le R_2 - \epsilon_2\}, \tag{55}$$

and calculate its contribution to S_A . In other words we calculate the PEE $s_A(A^{reg}) = \mathcal{I}(A^{reg}, \bar{A})$, with the cutoff region in \bar{A} vanishes. This is different from our previous schemes. Under the limit $\epsilon_1, \epsilon_2 \to 0$, we get the regularized entanglement entropy for annuli,

$$S_{A} = s_{A}(A^{reg}) = \int_{R_{1}+\epsilon_{1}}^{R_{2}-\epsilon_{2}} 2\pi r s_{A}(r) dr$$

$$= \frac{2\pi c}{3} \left[\frac{R_{2}^{2}}{2R_{2}\epsilon_{2} - \epsilon_{2}^{2}} - \frac{R_{2}^{2}}{R_{2}^{2} - (R_{1} + \epsilon_{1})^{2}} + \frac{R_{1}^{2}}{2R_{1}\epsilon_{1} + \epsilon_{1}^{2}} - \frac{R_{1}^{2}}{(R_{2} - \epsilon_{2})^{2} - R_{1}^{2}} \right].$$
(56)

Expanding the above result with respect to $\epsilon_{1,2}$, we get

$$S_A = \frac{c}{6} \left(\frac{2\pi R_2}{\epsilon_2} + \frac{2\pi R_1}{\epsilon_1} - 4\pi \frac{\left(R_2^2 + R_1^2\right)}{\left(R_2^2 - R_1^2\right)} + \mathcal{O}(\epsilon_1) + \mathcal{O}(\epsilon_2) \right). \tag{57}$$

which satisfies the area law and has a universal $\mathcal{O}(1)$ term independent from the choice of ϵ_1 and ϵ_2 .

It is easy to extend the above discussion to higher dimensions. Based on the contour function (39) for balls in general dimensions, we can evaluate the entanglement entropy for a (d-1)-dimensional spherical region A with radius R_2 in CFT_d ,

$$S_{A} = \int_{0}^{R_{2} - \epsilon} s_{A}(r) \Omega_{d-2} r^{d-2} dr$$

$$= \frac{c}{6} \pi^{\frac{d-1}{2}} \left(2 - \frac{2\epsilon}{R_{2}} \right)^{d-1} {}_{2} \tilde{F}_{1} \left(\frac{d-1}{2}, d-1; \frac{d+1}{2}; \frac{(R_{2} - \epsilon)^{2}}{R_{2}^{2}} \right), \tag{58}$$

where $_2\tilde{F}_1(a,b,c,z) = _2F_1(a,b;c;z)/\Gamma(c)$ is the regularized hypergeometric function and $\epsilon \to 0$ is geometric cutoff. We consider A_1 as a smaller concentric spherical region with radius $R_1 < R_2$, and A_2 as the spherical shell characterized by $R_1 < r < R_2$. Then S_{A_1} is also given by (58) with R_2 replaced by R_1 . The PEE for $S_A(A_1)$ is given by

$$s_{A}(A_{1}) = \int_{0}^{R_{1}} s_{A}(r) \Omega_{d-2} r^{d-2} dr$$

$$= \frac{c}{6} \pi^{\frac{d-1}{2}} \left(\frac{2R_{1}}{R_{2}}\right)^{d-1} {}_{2} \tilde{F}_{1} \left(\frac{d-1}{2}, d-1; \frac{d+1}{2}; \frac{R_{1}^{2}}{R_{2}^{2}}\right)$$
(59)

According to (47) we get the S_{A_2} under the regularization scheme shown by a higher dimensional extension of Fig.8,

$$S_{A_{2}} = \frac{c}{6} \pi^{\frac{d-1}{2}} \left[\left(2 - \frac{2\epsilon}{R_{2}} \right)^{d-1} {}_{2} \tilde{F}_{1} \left(\frac{d-1}{2}, d-1; \frac{d+1}{2}; \frac{(R_{2} - \epsilon)^{2}}{R_{2}^{2}} \right) + \left(2 - \frac{2\epsilon}{R_{1}} \right)^{d-1} {}_{2} \tilde{F}_{1} \left(\frac{d-1}{2}, d-1; \frac{d+1}{2}; \frac{(R_{1} - \epsilon)^{2}}{R_{1}^{2}} \right) - 2^{d} \left(\frac{R_{1}}{R_{2}} \right)^{d-1} {}_{2} \tilde{F}_{1} \left(\frac{d-1}{2}, d-1; \frac{d+1}{2}; \frac{R_{1}^{2}}{R_{2}^{2}} \right) \right]$$
(60)

Then we consider the configuration as a higher dimensional generalization of Fig.9. Applying the similar strategy, we can calculate the *entanglement contour* function for spherical shells

with the inner and outer radius being R_1 and R_2 via the derivative version of the *ALC proposal* (26),

$$s_{shell}(r) = \frac{2^{d-2}c}{3} \left(\left(\frac{R_2}{R_2^2 - r^2} \right)^{d-1} + \left(\frac{R_1}{r^2 - R_1^2} \right)^{d-1} \right). \tag{61}$$

The above result is obviously consistent with our previous result (53) when d = 3. Fig.10 shows the contour functions for spherical shells in different dimensions.

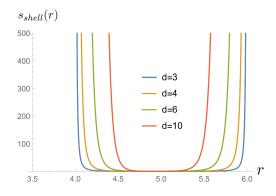


Figure 10: This figure shows the *entanglement contour* function $s_{shell}(r)$ for spherical shells with $c = 1, R_1 = 4, R_2 = 6$ in d = 3, 4, 6, 10 dimensional spacetime.

6 Comparision with the holographic entanglement

As we mentioned previously, the entanglement entropy can be evaluated as a limit of PEE with geometric regulators, which are totally different from the UV regulators. It is quite interesting to see how these two kinds of schemes are related to each other. The UV cutoff is usually captured by a single parameter δ that label the scale where we stop counting the entanglement. While the geometric cutoff contains much more information about the geometry of the boundary and cutoff region, which is described by more than one parameter. In general these two schemes cannot be identified by any relations, unless in the special cases where the geometric information can be captured by one parameter. These include the *quasione-dimensional* configurations with the cutoff regions also respecting the symmetries. In the following we will consider to match between these two kinds of schemes for spherical regions and annuli. We succeed for the spherical regions but fail for the annulus.

6.1 An exact relation between the UV and geometric cutoff for spherical regions

The fine structure of the entanglement wedge gives us a perfect tool to establish the relation between these two regularization schemes. According to the fine structure we established previously, the contribution from any point P in the spherical region is given by its partner point \tilde{P} on the RT surface. The z coordinate of \tilde{P} furthermore implies that this contribution from P can be effectively taken as a contribution from a definite energy scale. In other words, the contour function in the spatial space indeed corresponds to a contour function in the energy-momentum space due to this fine correspondence. This is quite special. If we let P approach the boundary with an infinitesimal distance ϵ , the z coordinate of its partner point \tilde{P} will also approach an infinitesimal value δ , which is related to ϵ under the fine correspondence. Imposing a geometric cutoff for the spherical region at the radius coordinate with ϵ equates to imposing a UV cutoff at δ .

Then we work out the explicit relation between δ and ϵ . In the case of static spherical region with radius R, let us consider the points with $r = R - \epsilon$ in the spherical region, according to the fine correspondence (44) we have

$$R - \epsilon = \frac{\bar{r}R}{\sqrt{R^2 - \bar{r}^2} + R}, \qquad \bar{r} = \sqrt{R^2 - \delta^2}, \tag{62}$$

where \bar{r} is the radius coordinate of the partner points on the RT surface with the z coordinate denoted as δ . This gives an exact relation between the geometric and UV cutoffs

$$\epsilon = \frac{R\left(R + \delta - \sqrt{(R^2 - \delta^2)}\right)}{R + \delta}$$

$$= \delta - \frac{\delta^2}{2R} + \frac{\delta^3}{2R^2} - \frac{3\delta^4}{8R^3} + \frac{3\delta^5}{8R^4} + O\left(\delta^6\right). \tag{63}$$

Note that the above relation is independent of *d* hence works in general dimensions.

At the leading order $\epsilon \sim \delta$, hence the leading area contribution takes the same formula in both of the two regularization scheme. Also in two dimensional theories, the entanglement entropy using the two schemes have the same formula because the difference in sub-leading order only affects the entanglement entropy at the order $\mathcal{O}(\epsilon)$. This justifies the validity of the *ALC proposal* in 2-dimensional theories in the previous literature, by directly plugging into the proposal with the subset entanglement entropies calculated with a UV cutoff.

However, as we mentioned before, in higher dimensions the entanglement entropy evaluated by the Rindler method is expected to deviate from the one evaluated from the RT formula at all orders except the leading one. The Rindler method has been quite extensively studied in the previous literature, including several important progresses about our understanding of the holographic entanglement entropy and have a great impact in the community. For example the first derivation of the RT formula for some special cases [26] in AdS/CFT and the original extension of the RT formula to holographies beyond AdS/CFT [62] [63]. The deviation also happens to those entanglement entropies [39–41] evaluated from the EMI formula (15) [25, 36].

The concept of the *entanglement contour* or the PEE is relatively new to the community, while the Rindler method and the EMI formual are proposed before the study of the *entanglement contour*. Subtleties about the deviation have already shown up in many papers [20, 26, 36, 41]. When d > 2, then entanglement entropy generically has the following expansion

$$S_{A} = c_{d-2} \left(\frac{R}{\delta}\right)^{d-2} + c_{d-3} \left(\frac{R}{\delta}\right)^{d-3} + c_{d-4} \left(\frac{R}{\delta}\right)^{d-4} + \dots \left\{ (-1)^{\frac{d-1}{2}-1} 4c_{0} \log \frac{R}{\delta}, \text{ even } d, \\ (-1)^{\frac{d-1}{2}} 2\pi c_{0}, \text{ odd } d, \right\}$$

$$(64)$$

where R characterize the size of the region, c_i are constants and δ is the cutoff. If one naively take the geometric cutoff ϵ as the UV cutoff δ , then the entanglement entropy evaluated under the two different regularization schemes will deviate at all orders except the leading one. The deviation at the universal term is even more worrysome because it is proposed to give the c-function of the theory [68,71]. It is realized in Ref. [20] that the cutoff should be modified in a certain way [55] in order to match the universal term from the Rindler method to the one from the holographic calculation. However the physical meaning behind this modification was not well understood and the prescription can only reproduce the universal term rather than the entanglement entropy in d > 3.

In this paper we clarify the difference between the geometric and UV cutoff. Furthermore we build the exact relation (63) between them for spherical regions in CFTs in the context

of *entanglement contour* and its holographic picture. Plugging (63) into the entanglement entropy (58) (with R_2 replaced by R) for spherical regions, we get exactly the holographic entanglement entropy for spheres with radius R,

$$S_{sphere}^{hol} = \frac{c\pi^{\frac{d-1}{2}} \left(\frac{R^2}{\delta^2} - 1\right)^{\frac{d-1}{2}} {}_{2}F_{1}\left(\frac{1}{2}, \frac{d-1}{2}; \frac{d+1}{2}; 1 - \frac{R^2}{\delta^2}\right)}{3(d-1)\Gamma\left(\frac{d-1}{2}\right)}.$$
 (65)

This gives a perfect interpretation for the deviation.

6.2 Exploration for annulus

In this subsection we compare (56) with the holographic entanglement entropy calculated by the RT formula [72]. Again let us consider the region A_2 in Fig.8, there are two minimal surfaces for a the annulus.

- Two-disk phase: the extremal surface is disconnected and is the union of the RT surfaces of the two disk A and A_2 , i.e., $\mathcal{E}_{A_2} = \mathcal{E}_A \cup \mathcal{E}_{A_1}$.
- Hemi-torus phase: the extremal surface is a connected surface of a hemi-torus. The area of this surface is calculated in [72, 73].

The holographic entanglement entropy S_{A_2} is then given by the minimal surface with smaller area. Note that both of the two areas are infinite, it doesn't make sense to compare their size unless they are regularized. The standard regularization scheme used in the RT formula is to take a cutoff at $z=\delta$ in the AdS bulk. Note that this is not the geometric regularization we discussed in this paper. Under this scheme if we adjust the ratio R_2/R_1 , the minimal surfaces switch between these two phases at a critical value of the ratio $R_2/R_1\approx 2.4$. When R_2/R_1 is larger than the critical value, the minimal surface will be in the two-disk phase.

In the two-disk phase the entanglement entropy $S_{A_2}^{h1} = S_A^{holo} + S_{A_1}^{holo}$, which expands as

$$S_{A_2}^{h1} = \frac{c}{6} \left(\frac{2\pi R_1}{\delta} + \frac{2\pi R_2}{\delta} - 4\pi + \mathcal{O}(\delta) \right). \tag{66}$$

Note that the MI crossing the annulus vanishes in this phase,

$$\mathcal{I}(A_1, \bar{A}) = 0. \tag{67}$$

In the hemi-torus phase the holographic entanglement entropy has the following expansion [72–75]

$$S_{A_2}^{h2} = \frac{c}{6} \left(\frac{2\pi R_1}{\delta} + \frac{2\pi R_2}{\delta} - \frac{4\pi}{\sqrt{2\kappa^2 - 1}} \left(\mathbb{E}(\kappa^2) - (1 - \kappa^2) \mathbb{K}(\kappa^2) \right) + \mathcal{O}(\delta) \right). \tag{68}$$

where κ is a constant determined by the ratio R_2/R_1

$$\log \frac{R_1}{R_2} = 2\kappa \sqrt{\frac{1 - 2\kappa^2}{\kappa^2 - 1}} \left(\mathbb{K} \left(\kappa^2 \right) - \Pi \left(1 - \kappa^2 | \kappa^2 \right) \right), \tag{69}$$

and \mathbb{E}, \mathbb{K} are incomplete or complete elliptic integrals⁹ . If we naively take $\epsilon_1 = \epsilon_2 = \epsilon = \delta$, then the entanglement entropy (57) with a uniform geometric cutoff differs from both holographic entanglement entropies (66) and (68) at the universal term.

Since we choose the geometric regularization scheme that respect the symmetries, the geometric cutoff ϵ could be related to the cutoff δ in some way, as in the case of the spherical regions that we previously discussed. However, this relation in the case of annulus is more complicate. Firstly the modular flow is not known, hence we do not know how to conduct the fine structure analysis of the entanglement wedge. The exact relation between the two kinds of cutoff cannot be explored following the prescription in the spherical region cases. Secondly the two boundaries of the annulus is not symmetric, which means that the cutoff relations for the outer and inner boundaries are different.

For simplicity we consider the case of strips in d = 3, where the second complication is avoided and the relation between δ and ϵ should be the same for both of the boundaries. Integrating the contour function (54) from $-\frac{l}{2} + \epsilon$ to $\frac{l}{2} - \epsilon$, we get the geometrically regularized entanglement entropy for strips with width \tilde{l}

$$S_{strip} = \frac{c}{3}L\left(\frac{1}{\epsilon - l} + \frac{1}{\epsilon}\right),$$

$$= \frac{c}{3}L\left(\frac{1}{\epsilon} - \frac{1}{l} + O(\epsilon)\right),$$
(74)

where L is the infinite volume along the extensive direction and ϵ is the geometric cutoff on both of the two boundaries. On the other hand, setting δ to be the UV cutoff on both of the boundaries, we get the holographic entanglement entropy

$$S_{strip}^{hol} = \frac{c}{3}L \left(\frac{1}{\delta} - \frac{2\pi\Gamma\left(\frac{3}{4}\right)^2}{\Gamma\left(\frac{1}{4}\right)^2} \frac{1}{l} \right). \tag{75}$$

If the two results match with each other, the relation between ϵ and δ should have the following expansion

$$\epsilon = \delta + \left(\frac{2\pi\Gamma\left(\frac{3}{4}\right)^2}{\Gamma\left(\frac{1}{4}\right)^2} - 1\right)\frac{\delta^2}{l} + \mathcal{O}\left(\delta^3\right). \tag{76}$$

Then we give two candidate prescriptions to determine the relation between ϵ and δ similar to the case of the spherical regions. Due to the translational symmetry along the

$$\mathbb{F}(x|m) \equiv \int_0^x \frac{d\theta}{\sqrt{1 - m\sin^2\theta}},\tag{70}$$

$$\mathbb{E}(x|m) \equiv \int_0^x \sqrt{1 - m\sin^2\theta} \, d\theta \,, \tag{71}$$

$$\mathbb{E}(x|m) \equiv \int_0^x \sqrt{1 - m\sin^2\theta} \, d\theta \,, \tag{71}$$

$$\Pi(n, x|m) \equiv \int_0^x \frac{d\theta}{(1 - n\sin^2\theta)\sqrt{1 - m\sin^2\theta}} \,. \tag{72}$$

And the complete elliptic integrals of the first, second and third kind are given by

$$\mathbb{K}(m) = \mathbb{F}(\frac{\pi}{2}|m), \qquad \mathbb{E}(m) = \mathbb{E}(\frac{\pi}{2}|m), \qquad \Pi(n,m) = \Pi(n,\frac{\pi}{2}|m). \tag{73}$$

⁹The incomplete elliptic integrals of the first, second and third kind are defined respectively by

extensive direction, we can fix those extensive coordinates and consider a cross section of the entanglement wedge, hence the RT surface reduces to a curve in the (z,x) plane. The first prescription is to use the geodesics in AdS that normal to the RT surface to determine the fine correspondence. More explicitly, we consider a geodesic emanating vertically from some point with $z=\delta$ on the curve, this geodesic will intersect with the boundary at $x=\frac{l}{2}-\epsilon$. Then we get a relation between ϵ and δ that has the following expansion

$$\epsilon = \delta - \frac{\pi\Gamma\left(\frac{3}{4}\right)^2}{6\Gamma\left(\frac{5}{4}\right)^2} \frac{\delta^3}{l^2} + \mathcal{O}\left(\delta^5\right),\tag{77}$$

which is different from the expected relation (76). Another disadvantage for the geodesic prescription is that, it is not possible to build a family of non-intersecting geodesics normal to the RT surface of the strip when d > 3 [57].

The second prescription is to use the curves as the cross-section of the RT surfaces of strips to establish the fine correspondence. Again these curves are also required to be normal to the RT surface of the strip we consider. Then we find the following relation

$$\epsilon = \frac{\left(\sqrt{\pi}\Gamma\left(\frac{7}{4}\right)\right)}{3\Gamma\left(\frac{5}{4}\right)}\delta - \frac{2\pi\Gamma\left(\frac{3}{4}\right)^2}{3\Gamma\left(\frac{1}{4}\right)^2}\frac{\delta^3}{l^2} + \mathcal{O}\left(\delta^5\right). \tag{78}$$

Here δ and ϵ differ even at the leading order, hence is obviously inconsistent with the expected relation (76).

More details about how the vertical geodesics or cross-section curves of the RT surfaces can be found in Ref. [57]. However the inconsistency between (76) and (77)(78) implies that neither of the two prescriptions gives the expected fine correspondence between the two cutoff.

6.3 Geometric regulator via the reflected entropy and the PEE

As we mentioned in section 1, the reflected entropy is also a natural candidate to regulate the entanglement entropy. The reason is that when the compliment of $A \cup B$ becomes infinitesimal, the area of the EWCS Σ_{AB} that holographically dual to the (half of the) reflected entropy, approaches the RT surface \mathcal{E}_A with a cutoff where it anchored on disconnected RT surface $\mathcal{E}_{A \cup B}$. Here we show that, this configuration is indeed equivalent to a geometric regulation via the PEE. The key point which support this equivalence is that the EWCS intersect with $\mathcal{E}_{A \cup B}$ vertically, hence $\mathcal{E}_{A \cup B}$ can be considered as the geodesic connecting a pair of points related by the fine correspondence. In other words the EWCS correspond to a PEE. The explicit relation between the EWCS and the PEE is studied in [52].

It was shown in [52] that in the canonical purification of the mixed state ρ_{AB} the reflected entropy equals to the so called balanced entanglement entropy (BPE),

$$\frac{1}{2}S_R(A,B) = BPE(A,B). (79)$$

Also in the case of Fig. 11 we have

$$\frac{1}{2}S_R(A,B) = BPE(A,B) = \mathcal{I}(A,B \cup B') = \mathcal{I}(B,A \cup A').$$
 (80)

Here $A' = A'_1 \cup A'_2$ and $B' = B'_1 \cup B'_2$ are disconnected regions, and the partition (the position of the two brown partition points) of the compliment of $A' \cup B'$ is determined by the following

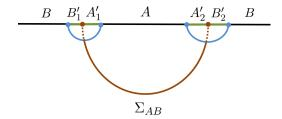


Figure 11: The extension of the EWCS Σ_{AB} intersect with the boundary at two points P_1 and P_2 which divide the compliment of $A \cup B$ into $A'_1 \cup B'_1$ and $A'_2 \cup B'_2$.

balance condition

$$s_{AA'}(A'_1) = s_{BB'}(B'_1), \qquad s_{AA'}(A) = s_{BB'}(B).$$
 (81)

The above requirements are called the balance requirements. We also have $s_{AA'}(A'_2) = s_{BB'}(B'_2)$ regarding the the fact that the total system is in a pure state. When $A' \cup B'$ approaches the empty space, according to (80) the BPE(A, B) will approach the entanglement entropy S_A or S_B with the cutoff region settled to be A' or B'.

In the holographic case of Fig.11, the position of the partition points are just where the extension of Σ_{AB} anchored at the boundary. The equivalence between the BPE and the reflected entropy goes beyond the holographic cases. More importantly the BPE can be defined in in general purifications (like the one in Fig.11) hence can be considered as a generalization of the reflected entropy beyond the canonical purification.

7 Conclusion

We gave a classification to the geometric regulators under which we can evaluate the entanglement entropies by taking certain limits for a well defined information theoretical quantity. The quantity we used in this paper is the *partial entanglement entropy*. We showed that the geometric regulators exclude different type of correlations from the UV regulators, including both of the short and long distance correlations. This hence implies that, the inconsistency between entropies evaluated by the two types of regulators is expected in general configurations. They only match at the leading order. In $d \geq 3$ where the sub-leading terms in the expansion of entanglement entropy do not vanish, the mixing between the regulators will cause severe confusion. The entanglement entropy with a geometric regulator is very sensitive to the cutoff region we chose, which usually include geometric information that cannot be characterized by a single parameter. This sensitivity is expected and should not be understand as an ambiguity of the entanglement entropy under the geometric regulators.

Like the MI, the PEE is free from divergence and satisfies the property of normalization. Furthermore the additional property of additivity makes the PEE a natural quantity to evaluate the entanglement entropy under a geometric regulator. We demonstrated that the evaluation of the entanglement entropy using the Rindler method or taking certain limits for the EMI and the reflected entropy are indeed examples of evaluating entanglement entropy using the PEE with a geometric regulator. On the other hand the Rindler method and the EMI formula are also useful to derive the *entanglement contour* in general dimensional CFTs.

The generalization of the *ALC proposal* to higher dimensions for *quasi-one-dimensional* configurations is a natural step to consider, since all the reasons for the holding of the proposal [23,24,35] in 2 dimensions still hold in higher dimensions. However, there is an important

subtlety that is crucial for the validity of the proposal in higher dimensions. Unlike the 2-dimensional configurations, the subset entanglement entropies in the *ALC proposal* should all be evaluated as a limit of the PEE with a fixed cutoff region. Naively plugging the entanglement entropies calculated with a UV cutoff into the *ALC proposal* will spoil the validity of the proposal. Though the power of the *ALC proposal* is limited by this subtlety in higher dimensions, it can still be useful. For example, based on the contour function for spherical regions and the *ALC proposal*, we derived the contour function for annuli and spherical shells in the vacuum state of a CFT in general dimensions.

Another subtlety arises when we consider the MI across an annulus. For example, we consider the configuration in Fig.8 and assume that the total system is in a pure state, thus $S_{A_2} = S_{\bar{A} \cup A_1}$. Following the *ALC proposal*, the linear combination that gives the PEE $s_A(A_1) = \mathcal{I}(A_1, \bar{A})$ coincide with (half of) the MI,

$$\mathcal{I}(A_1, \bar{A}) = \frac{1}{2} \left(S_A + S_{A_1} - S_{A_2} \right) = \frac{1}{2} \left(S_{\bar{A}} + S_{A_1} - S_{A_1 \cup \bar{A}} \right)$$
$$= \frac{1}{2} I(A_1, \bar{A}). \tag{82}$$

Since the contour function $s_A(r)$ for the disk A is non-vanishing everywhere the linear combination for $\mathcal{I}(A_1,\bar{A})$ should always be positive for any value of the ratio R_2/R_1 . On the other hand it is well known that the MI $I(A_1,\bar{A})$ vanishes when the ration R_2/R_1 is larger than the critical value. Then we come up with a puzzle that, the same linear combination of entanglement entropies will have different values, that depends on whether it is interpreted as the PEE or the MI. Naively plugging into the holographic entanglement entropies into the ALC proposal will give us the MI rather than PEE. An important lesson we can learn from this is that, any quantity written as a linear combination of divergent entanglement entropies should also address the corresponding regularization scheme for the entanglement entropies. The quantity is determined by both of the linear combination and the regularization scheme.

The fine structure analysis of the entanglement wedge gives a holographic picture for the *entanglement contour*. For the spherical regions in holographic CFTs, this picture effectively relate the contribution to S_A from a certain site in A to the contribution from certain scale. In these *quasi-one-dimensional* cases with a cutoff region respecting the symmetries, the geometric information of the geometric regulator indeed can be characterized by a single parameter as in the UV regulator. Following this correspondence, we found the exact matching between the entanglement entropy calculated by the RT formula and the one from the Rindler method in general dimensions. Also we got an explicit relation between the UV cutoff δ and the geometric cutoff ϵ . This correspondence gives a thorough interpretation for the inconsistency between the universal terms from the Rindler method and the RT formula.

We fail in exploring the relation between the UV and geometric cutoffs for annuli. It is not clear whether the modular Hamiltonian for the annulus is local or not. When the ratio R_2/R_1 is above the critical value, the PEE and the MI given by the same linear combination deviates with each other. This difference may be understood from a through study about the relation between the UV and geometric regulators. Like the RT surface of the annulus, this relation between the two types of regulators may also undergo a phase transition at the critical point. We hope to come back to this point in future publications.

Acknowledgments

The authors acknowledge Hongguang Liu, Tatsuma Nishioka, Huajia Wang, Zhuo-yu Xian and Gang Yang for helpful discussions. Especially we would like to thank Pablo Bueno for a careful

reading of the manuscript and many useful comments. QW would also like to thank Chang-pu Sun and Chuan-jie Zhu for support. QW is supported by the "Zhishan" Scholars Programs of Southeast University. MH receives support from the US National Science Foundation through grant PHY-1602867 and PHY-1912278, and a start-up grant at Florida Atlantic University, USA.

References

- [1] M. Levin and X.-G. Wen, *Detecting topological order in a ground state wave function*, *Phys. Rev. Lett.* **96** (Mar, 2006) 110405.
- [2] A. Kitaev and J. Preskill, *Topological entanglement entropy*, *Phys. Rev. Lett.* **96** (2006) 110404, [hep-th/0510092].
- [3] P. Calabrese and J. L. Cardy, *Entanglement entropy and quantum field theory*, *J. Stat. Mech.* **0406** (2004) P06002, [hep-th/0405152].
- [4] P. Calabrese and J. L. Cardy, *Entanglement entropy and quantum field theory: A Non-technical introduction, Int. J. Quant. Inf.* **4** (2006) 429, [quant-ph/0505193].
- [5] B. Hsu, M. Mulligan, E. Fradkin and E.-A. Kim, *Universal entanglement entropy in 2D conformal quantum critical points*, *Phys. Rev.* **B79** (2009) 115421, [0812.0203].
- [6] S. Ryu and T. Takayanagi, *Holographic derivation of entanglement entropy from AdS/CFT*, *Phys. Rev. Lett.* **96** (2006) 181602, [hep-th/0603001].
- [7] S. Ryu and T. Takayanagi, *Aspects of Holographic Entanglement Entropy*, *JHEP* **08** (2006) 045, [hep-th/0605073].
- [8] J. M. Maldacena, *The Large N limit of superconformal field theories and supergravity*, *Int. J. Theor. Phys.* **38** (1999) 1113–1133, [hep-th/9711200].
- [9] E. Witten, Anti-de Sitter space and holography, Adv. Theor. Math. Phys. 2 (1998) 253–291, [hep-th/9802150].
- [10] S. S. Gubser, I. R. Klebanov and A. M. Polyakov, Gauge theory correlators from noncritical string theory, Phys. Lett. B428 (1998) 105–114, [hep-th/9802109].
- [11] T. Nishioka, Entanglement entropy: holography and renormalization group, Rev. Mod. Phys. **90** (2018) 035007, [1801.10352].
- [12] E. Witten, APS Medal for Exceptional Achievement in Research: Invited article on entanglement properties of quantum field theory, Rev. Mod. Phys. **90** (2018) 045003, [1803.04993].
- [13] D. Harlow, TASI Lectures on the Emergence of Bulk Physics in AdS/CFT, PoS TASI2017 (2018) 002, [1802.01040].
- [14] M. Headrick, Lectures on entanglement entropy in field theory and holography, 1907.08126.
- [15] B. Chen, B. Czech and Z.-z. Wang, *Quantum Information in Holographic Duality*, 2108.09188.

[16] A. Almheiri, T. Hartman, J. Maldacena, E. Shaghoulian and A. Tajdini, *The entropy of Hawking radiation*, *Rev. Mod. Phys.* **93** (2021) 035002, [2006.06872].

- [17] M. Rangamani and T. Takayanagi, *Holographic Entanglement Entropy*, vol. 931. Springer, 2017, 10.1007/978-3-319-52573-0.
- [18] C. G. Callan, Jr. and F. Wilczek, *On geometric entropy*, *Phys. Lett.* **B333** (1994) 55–61, [hep-th/9401072].
- [19] V. E. Hubeny, M. Rangamani and T. Takayanagi, *A Covariant holographic entanglement entropy proposal*, *JHEP* **07** (2007) 062, [0705.0016].
- [20] H. Casini, M. Huerta, R. C. Myers and A. Yale, *Mutual information and the F-theorem*, *JHEP* **10** (2015) 003, [1506.06195].
- [21] S. Dutta and T. Faulkner, *A canonical purification for the entanglement wedge cross-section*, *JHEP* **03** (2021) 178, [1905.00577].
- [22] Y. Chen and G. Vidal, Entanglement contour, Journal of Statistical Mechanics: Theory and Experiment 2014 (2014) P10011, [1406.1471].
- [23] Q. Wen, Fine structure in holographic entanglement and entanglement contour, Phys. Rev. **D98** (2018) 106004, [1803.05552].
- [24] Q. Wen, Entanglement contour and modular flow from subset entanglement entropies, *JHEP* **05** (2020) 018, [1902.06905].
- [25] Q. Wen, Formulas for Partial Entanglement Entropy, Phys. Rev. Res. 2 (2020) 023170, [1910.10978].
- [26] H. Casini, M. Huerta and R. C. Myers, *Towards a derivation of holographic entanglement entropy*, *JHEP* **05** (2011) 036, [1102.0440].
- [27] A. Botero and B. Reznik, *Spatial structures and localization of vacuum entanglement in the linear harmonic chain*, *Phys. Rev. A* **70** (Nov, 2004) 052329.
- [28] I. Frérot and T. Roscilde, *Area law and its violation: A microscopic inspection into the structure of entanglement and fluctuations, Phys. Rev. B* **92** (Sep, 2015) 115129.
- [29] A. Coser, C. De Nobili and E. Tonni, A contour for the entanglement entropies in harmonic lattices, J. Phys. A50 (2017) 314001, [1701.08427].
- [30] E. Tonni, J. Rodriguez-Laguna and G. Sierra, Entanglement hamiltonian and entanglement contour in inhomogeneous 1D critical systems, J. Stat. Mech. 1804 (2018) 043105, [1712.03557].
- [31] V. Alba, S. N. Santalla, P. Ruggiero, J. Rodriguez-Laguna, P. Calabrese and G. Sierra, *Unusual area-law violation in random inhomogeneous systems*, *J. Stat. Mech.* **1902** (2019) 023105, [1807.04179].
- [32] G. Di Giulio, R. Arias and E. Tonni, Entanglement hamiltonians in 1D free lattice models after a global quantum quench, J. Stat. Mech. 1912 (2019) 123103, [1905.01144].
- [33] J. Kudler-Flam, H. Shapourian and S. Ryu, *The negativity contour: a quasi-local measure of entanglement for mixed states*, *SciPost Phys.* **8** (2020) 063, [1908.07540].

[34] Q. Wen, Towards the generalized gravitational entropy for spacetimes with non-Lorentz invariant duals, *JHEP* **01** (2019) 220, [1810.11756].

- [35] J. Kudler-Flam, I. MacCormack and S. Ryu, *Holographic entanglement contour, bit threads, and the entanglement tsunami, J. Phys. A* **52** (2019) 325401, [1902.04654].
- [36] H. Casini and M. Huerta, *Remarks on the entanglement entropy for disconnected regions*, *JHEP* **03** (2009) 048, [0812.1773].
- [37] B. Swingle, Mutual information and the structure of entanglement in quantum field theory, 1010.4038.
- [38] C. A. Agón, P. Bueno and H. Casini, *Is the EMI model a QFT? An inquiry on the space of allowed entropy functions*, *JHEP* **08** (2021) 084, [2105.11464].
- [39] P. Bueno, R. C. Myers and W. Witczak-Krempa, *Universality of corner entanglement in conformal field theories*, *Phys. Rev. Lett.* **115** (2015) 021602, [1505.04804].
- [40] P. Bueno, R. C. Myers and W. Witczak-Krempa, *Universal corner entanglement from twist operators*, *JHEP* **09** (2015) 091, [1507.06997].
- [41] P. Bueno, H. Casini and W. Witczak-Krempa, *Generalizing the entanglement entropy of singular regions in conformal field theories*, *JHEP* **08** (2019) 069, [1904.11495].
- [42] P. Bueno, H. Casini, O. L. Andino and J. Moreno, *Disks globally maximize the entanglement entropy in 2 + 1 dimensions*, *JHEP* **10** (2021) 179, [2107.12394].
- [43] M. Freedman and M. Headrick, *Bit threads and holographic entanglement, Commun. Math. Phys.* **352** (2017) 407–438, [1604.00354].
- [44] Y.-Y. Lin, J.-R. Sun and J. Zhang, *Deriving the PEE proposal from the locking bit thread configuration*, *JHEP* **10** (2021) 164, [2105.09176].
- [45] S. X. Cui, P. Hayden, T. He, M. Headrick, B. Stoica and M. Walter, *Bit Threads and Holographic Monogamy, Commun. Math. Phys.* **376** (2019) 609–648, [1808.05234].
- [46] M. Headrick, J. Held and J. Herman, *Crossing versus locking: Bit threads and continuum multiflows*, 2008.03197.
- [47] C. A. Agón and J. F. Pedraza, *Quantum bit threads and holographic entanglement*, 2105.08063.
- [48] A. Rolph, Quantum bit threads, 2105.08072.
- [49] A. Rolph, Local measures of entanglement structure and dynamics in CFTs and black holes, 2107.11385.
- [50] I. MacCormack, M. T. Tan, J. Kudler-Flam and S. Ryu, *Operator and entanglement growth in non-thermalizing systems: many-body localization and the random singlet phase*, 2001.08222.
- [51] R. Abt, J. Erdmenger, M. Gerbershagen, C. M. Melby-Thompson and C. Northe, Holographic Subregion Complexity from Kinematic Space, JHEP 01 (2019) 012, [1805.10298].
- [52] Q. Wen, Balanced Partial Entanglement and the Entanglement Wedge Cross Section, JHEP **04** (2021) 301, [2103.00415].

[53] M. Han and Q. Wen, First law and quantum correction for holographic entanglement contour, SciPost Phys. 11 (2021) 058, [2106.12397].

- [54] D. S. Ageev, Shaping contours of entanglement islands in BCFT, 2107.09083.
- [55] I. R. Klebanov, S. S. Pufu, S. Sachdev and B. R. Safdi, Renyi Entropies for Free Field Theories, JHEP **04** (2012) 074, [1111.6290].
- [56] I. R. Klebanov, S. S. Pufu and B. R. Safdi, *F-Theorem without Supersymmetry*, *JHEP* **10** (2011) 038, [1105.4598].
- [57] C. A. Agón, J. De Boer and J. F. Pedraza, *Geometric Aspects of Holographic Bit Threads*, *JHEP* **05** (2019) 075, [1811.08879].
- [58] J. Cardy and E. Tonni, Entanglement hamiltonians in two-dimensional conformal field theory, J. Stat. Mech. 1612 (2016) 123103, [1608.01283].
- [59] K. Jensen and A. O'Bannon, *Holography, Entanglement Entropy, and Conformal Field Theories with Boundaries or Defects, Phys. Rev.* **D88** (2013) 106006, [1309.4523].
- [60] D. V. Vassilevich, *Heat kernel expansion: User's manual, Phys. Rept.* **388** (2003) 279–360, [hep-th/0306138].
- [61] H. Casini and M. Huerta, *Entanglement entropy for the n-sphere*, *Phys. Lett. B* **694** (2011) 167–171, [1007.1813].
- [62] W. Song, Q. Wen and J. Xu, *Modifications to Holographic Entanglement Entropy in Warped CFT*, *JHEP* **02** (2017) 067, [1610.00727].
- [63] H. Jiang, W. Song and Q. Wen, *Entanglement Entropy in Flat Holography*, *JHEP* **07** (2017) 142, [1706.07552].
- [64] S. Detournay, T. Hartman and D. M. Hofman, *Warped Conformal Field Theory*, *Phys. Rev.* **D86** (2012) 124018, [1210.0539].
- [65] G. Barnich, Entropy of three-dimensional asymptotically flat cosmological solutions, JHEP **10** (2012) 095, [1208.4371].
- [66] A. Bagchi, S. Detournay, R. Fareghbal and J. Simón, *Holography of 3D Flat Cosmological Horizons*, *Phys. Rev. Lett.* **110** (2013) 141302, [1208.4372].
- [67] A. Castro, D. M. Hofman and N. Iqbal, *Entanglement Entropy in Warped Conformal Field Theories*, *JHEP* **02** (2016) 033, [1511.00707].
- [68] R. C. Myers and A. Sinha, *Holographic c-theorems in arbitrary dimensions*, *JHEP* **01** (2011) 125, [1011.5819].
- [69] A. Lewkowycz and J. Maldacena, *Generalized gravitational entropy*, *JHEP* **08** (2013) 090, [1304.4926].
- [70] G. Compère, W. Song and A. Strominger, *New Boundary Conditions for AdS3*, *JHEP* **05** (2013) 152, [1303.2662].
- [71] R. C. Myers and A. Sinha, Seeing a c-theorem with holography, Phys. Rev. **D82** (2010) 046006, [1006.1263].
- [72] P. Fonda, L. Giomi, A. Salvio and E. Tonni, *On shape dependence of holographic mutual information in AdS*₄, *JHEP* **02** (2015) 005, [1411.3608].

[73] Y. Nakaguchi and T. Nishioka, *Entanglement Entropy of Annulus in Three Dimensions*, *JHEP* **04** (2015) 072, [1501.01293].

- [74] N. Drukker and B. Fiol, *On the integrability of Wilson loops in AdS(5) x S**5: Some periodic ansatze*, *JHEP* **01** (2006) 056, [hep-th/0506058].
- [75] A. Dekel and T. Klose, *Correlation Function of Circular Wilson Loops at Strong Coupling*, *JHEP* **11** (2013) 117, [1309.3203].